
Read and Share Anywhere: The Ultimate Guide to Portable Reading and Writing

The first step to portable reading and writing is choosing the right devices. There are a few different options to choose from, so it's important to consider your individual needs before making a decision.

Once you've chosen the right devices, it's important to optimize your setup for maximum productivity. Here are a few tips:

 Choose the right reading app or software. There are a number of different reading apps and software programs available, so it's important to choose one that meets your needs.



Read and Share Anywhere!: 75 Bible Stories for Busy Families on the Go by Gwen Ellis ★ ★ ★ ★ ★ 5 out of 5 Language : English File size : 163687 KB Print length : 162 pages



 Adjust the settings to your liking. Most reading apps and software programs allow you to adjust the settings to your liking. This includes things like the font size, the brightness, and the page layout.

- Use a comfortable reading position. When reading on a portable device, it's important to find a comfortable reading position. This may mean using a stand or a pillow to support your device.
- Take breaks. It's important to take breaks when reading on a portable device. This will help to prevent eye strain and fatigue.
- Use a writing app or software that meets your needs. There are a number of different writing apps and software programs available, so it's important to choose one that meets your needs.
- Use a comfortable writing position. When writing on a portable device, it's important to find a comfortable writing position. This may mean using a keyboard or a stylus.
- Take breaks. It's important to take breaks when writing on a portable device. This will help to prevent hand fatigue.

Once you've chosen the right devices and optimized your setup, you can start maximizing your productivity. Here are a few tips:

- Set realistic goals. When you're reading or writing on a portable device, it's important to set realistic goals for yourself. Don't try to read or write for hours on end without taking a break.
- Break down large projects into smaller tasks. If you have a large project to complete, break it down into smaller tasks. This will make it more manageable and less overwhelming.

- Use technology to your advantage. There are a number of different apps and tools available that can help you to be more productive. Use them to your advantage!
- Take breaks. It's important to take breaks when reading or writing on a portable device. This will help to prevent eye strain, hand fatigue, and burnout.


Portable reading and writing is a great way to make the most of your time. By following the tips in this guide, you can choose the right devices, optimize your setup, and maximize your productivity. So what are you waiting for? Start reading and sharing anywhere!



Read and Share Anywhere!: 75 Bible Stories for Busy Families on the Go by Gwen Ellis


★ ★ ★ ★ 5 out of 5
Language : English
File size : 163687 KB
Print length : 162 pages





Unleash Your Inner Adonis: The Ultimate Guide to Sculpting the Leanest, Healthiest, Sexiest Body in Just 30 Minutes

Are you ready to embark on a fitness journey that will revolutionize your physique and ignite your inner Adonis? Look no further than this...



Journey into Enchanting Tales: Tales From The Brothers Grimm And The Sisters Weird Magic Carpet Books

Discover a Literary Legacy Step into a realm where imagination knows no bounds, where fairy tales dance off the pages, and magic weaves its spell....